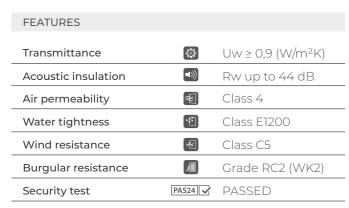
COR 70

European - Groove Thermally broken

Industrial

This 70 mm frame depth hinged system offers great thermal and acoustic performance combined with very simple fabrication, which is why it has become one of the most demanded series for aluminium windows, doors and balconies.



Reference test 1,23 x 1,48 m / 2 sashes Security test: Reference test 1,100 x 2,400 m / 1 sash Burgular test 1,47 x 2,52 m / 1 sash with EVO SECURITY hardware CSTB Laboratory DTA Certification







* Concealed drainage solution

POSSIBILITIES









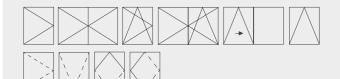








OPENING POSSIBILITIES

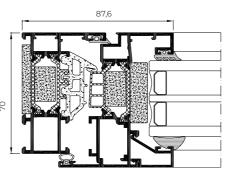


Inward Opening

Side hung Tilt & turn Tilt & parallel Tily only

Outward Opening

Side hung Top hung Pivoting on horizontal or vertical axis



COR 70 INDUSTRIAL



Sightlines

Frame 70 mm, Sash 78 mm

Polyamide Strip Length

From 32 - 35 mm

Profile Thickness

Window 1,5 mm

Door 1,7 mm

Glazing

Max. 55 mm, Min. 15 mm

Maximum Sash Dimensions

Width (L) 1500 mm, Height (H) 2600 mm

Maximum Sash Weight

160 kg

Aesthetic possibilities:

Sash: Straight / Bead: Straight or curved Consult maximum weight and dimensions according to typologies